

April 29 - May 1, 2024



Navigating around State-to-State Pet Food Licensing and Registrations

Stephanie Ugalde, MSc



License and/or Registration

What is registration and licensing and who is it for? What is it for?

Why is there registration and licensing?

What happens if a facility doesn't go through the required registrations and licensing?



Inspection

What is being inspected?

What is tonnage?

Why are pet feed subject to inspection?



Fees

- License/Registration
 - Per plant;
 - Per location;
 - Per product...
- Inspection
 - Per ton;
 - Per year...



Fees

Validity

- Indefinite (Permanent)
- Year(s)
 - Annual
 - Biennial

Renewal

• Fees are typically renewed per a specific date (e.g., Jan 1, July 1)

Minimum

- None
- Set Minimum Fee (e.g., \$50)
- Fee per period (e.g., per quarter)





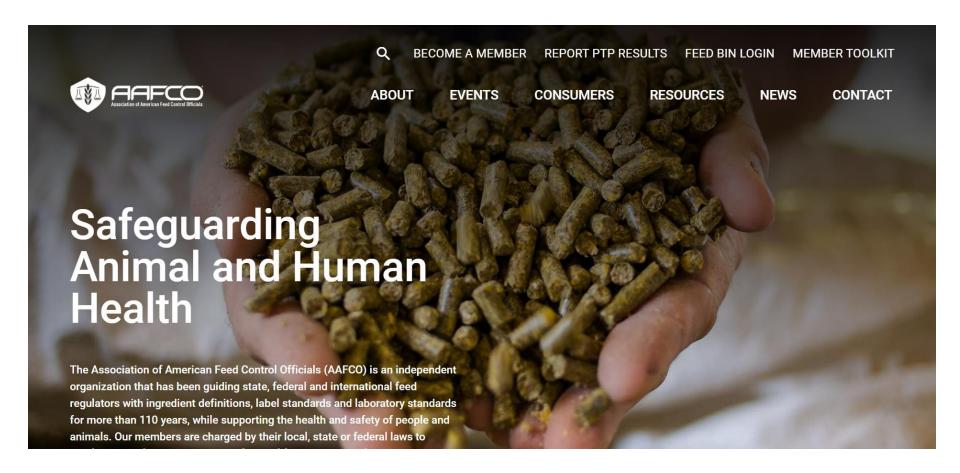
How...

...can I find a comprehensive summary of all the states and their requirements?

...can an entity manage registration/licensing state-to-state?

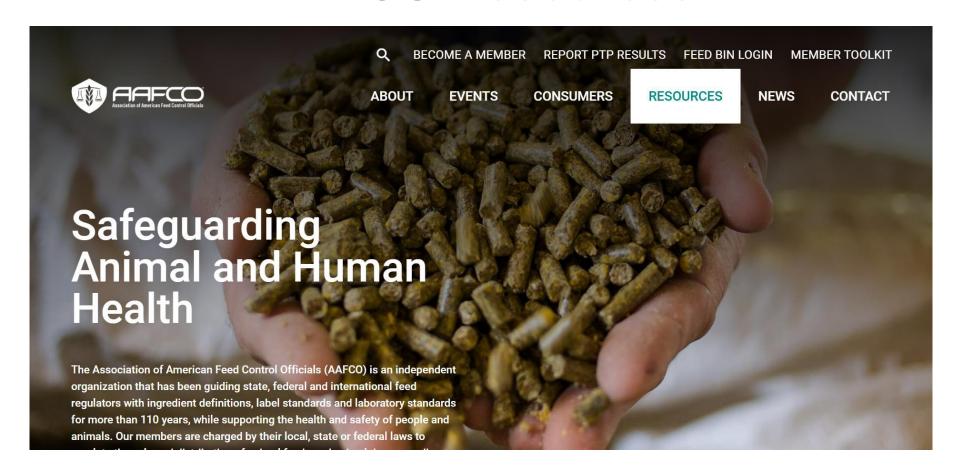
...do I find what I need to complete forms, pay fees, contact appropriate personnel, etc?





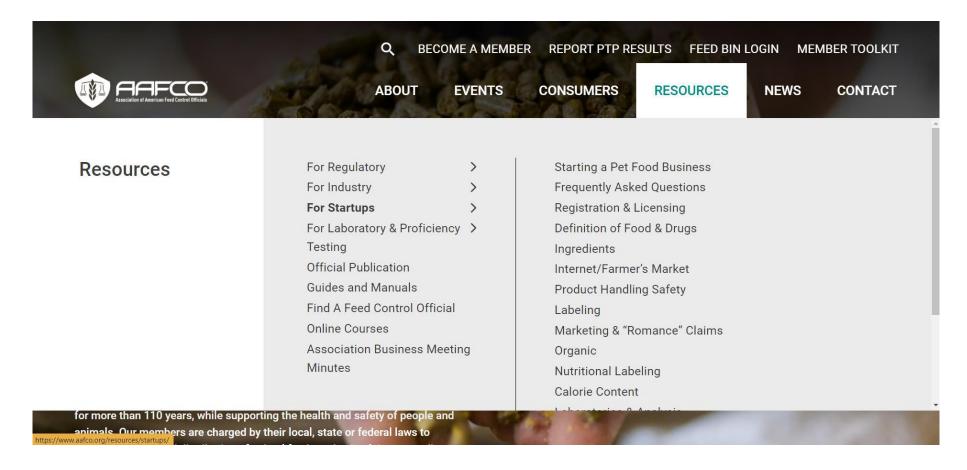

















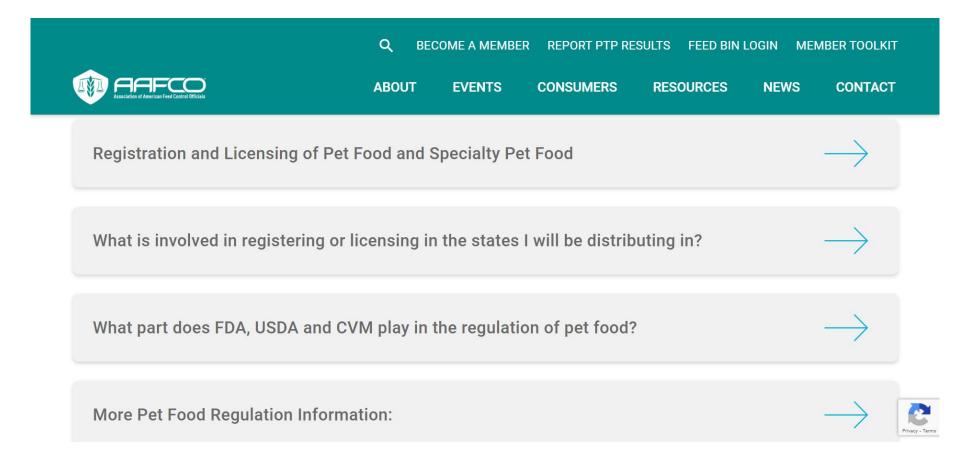


Home » Resources » Startups » Registration & Licensing











BECOME A MEMBER REPORT PTP RESULTS FEED BIN LOGIN MEMBER TOOLKIT



ABOUT

EVENTS

CONSUMERS

RESOURCES

NEWS

CONTACT

Registration and Licensing of Pet Food and Specialty Pet Food



Most states require animal feed to be regulated by the State Departments of Agriculture. The state will either require registration of labels of products or will require a feed license for the firm that makes the pet food products.

In Texas, for example, small package pet food is registered, and the facility is licensed. In California, a license fee per location and a license fee for each pet food manufacturing facility are required. In lowa, the label quarantor is licensed and each small pet food package is licensed.

Some states have a two-year license or registration cycle, and some have a one-year license or registration cycle.

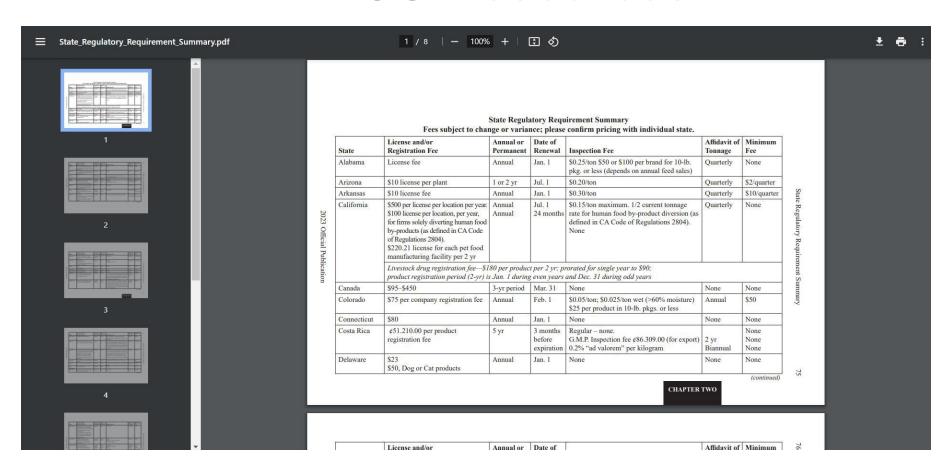
Tonnage fees are also assessed for commercial feed and pet food. Each state has their own requirements for tonnage.

A chart of each state's requirements can be found HERE.


















BECOME A MEMBER REPORT PTP RESULTS FEED BIN LOGIN MEMBER TOOLKIT



ABOUT

EVENTS

CONSUMERS

RESOURCES

NEWS

CONTACT

What is involved in registering or licensing in the states I will be distributing in?



Click HERE to go to the state page which contains links to the various states and their pet food registration information (if available).

Typically, it involves paying a license fee or a registration application fee. Usually, under the licensing scheme, you may distribute as many products under the same brand as you want to for the fee.

The registration scheme involves a fee for each product, either annually or bi-annually, filling out an application with the company contact information, sending in a list of products to be registered and their labels. After review of the labels for format and content, they will either be approved or not. If you make the requested changes to the non-approved label, usually it will then be accepted. The label submitted to the regulator must be the same label that will be used in the marketplace.

Your company may be sent a Tonnage Report form from the state(s) you are registered or licensed in. Follow the instructions carefully. You may only have to submit a report and may not owe any fees.









BECOME A MEMBER REPORT PTP RESULTS FEED BIN LOGIN MEMBER TOOLKIT,

ABOUT

EVENTS

CONSUMERS

RESOURCES

NEWS

CONTACT

Find Your State Feed Control Official

Have questions about a state's feed program, rules and requirements, or need to file a complaint? Find the state's information on the map below or click here for the State Regulatory Requirement Summary.

Click a state or country to view its feed control contacts and information.

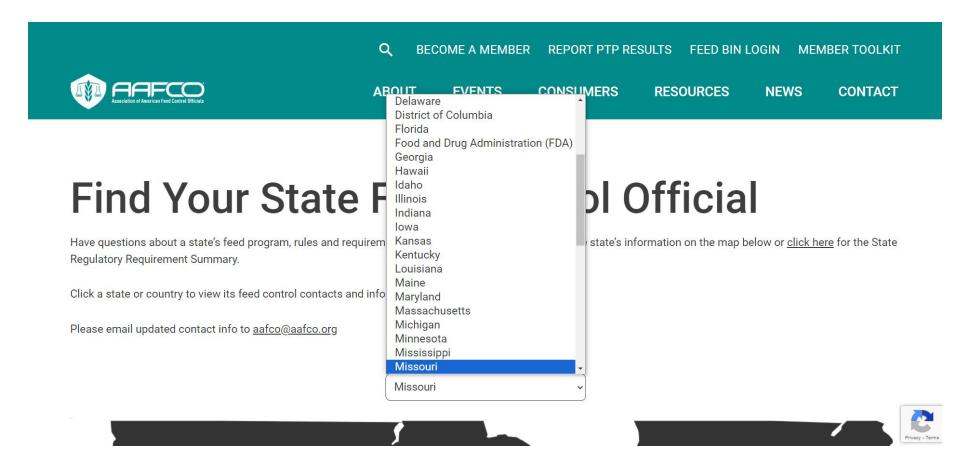
Please email updated contact info to aafco@aafco.org

Select State













BECOME A MEMBER REPORT PTP RESULTS FEED BIN LOGIN MEMBER TOOLKIT



ABOUT

EVENTS

CONSUMERS

RESOURCES

NEWS

CONTACT

Home » State » Missouri

Missouri

Bureau of Feed and Seed Missouri Department of Agriculture Main phone: 573-751-4310 Fax: 573-751-5500

Website: agriculture.mo.gov

Address

115 Constitution Drive Jefferson City, MO 65109

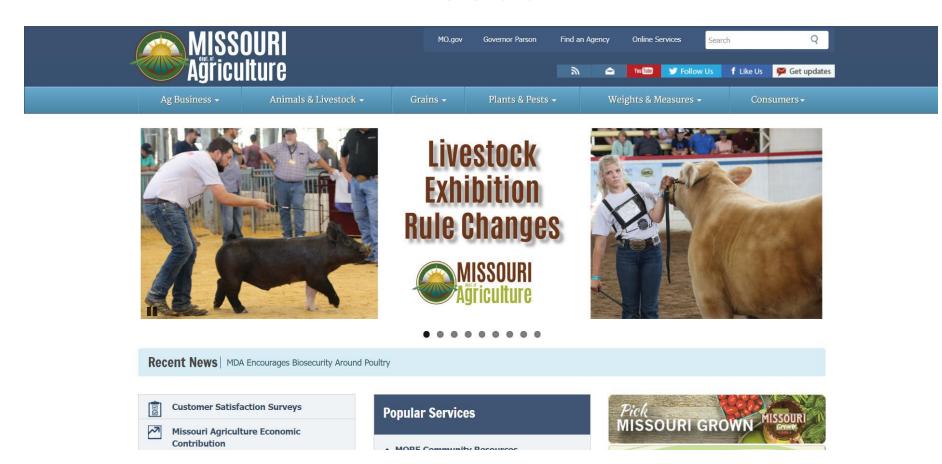
Mailing Address

P.O. Box 630



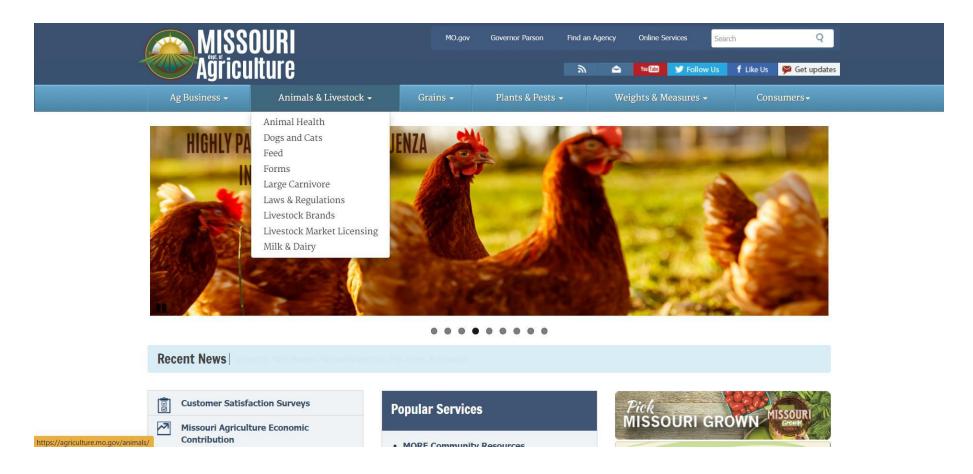




















Feed Lab

MOPlants

Forms

Laws/Regs.

Fee Schedule

Annual Summary

Related Links

FAQS





Plant Industries Division

- · Plants Industries Division
- Feed & Seed
- Feed
- Seed
- Industrial Hemp
- · Nurseries & Greenhouses
- Pesticide Control
- Certification & Licensing
- Enforcement & Inspections
- Registering Pesticides
- Plant Pest Control
- Produce Safety

Contact Information

Bureau of Feed and Seed

Phone: (573) 751-4310 Fax: (573) 751-5500





Feed Lab

MOPlants

Forms

Laws/Regs.

Fee Schedule

Annual Summary

Related Links

FAQS

The Missouri Department of Agriculture (MDA) Plant Industries Division, Feed Regulatory Program regulates pet food (dogs and cats) and specialty pet food (cage and tank) as commercial feed in the State of Missouri. Therefore, pet foods and specialty pet foods are subject to meeting the requirements listed in the Missouri Feed Law (266.152 - 266.220 RSMo); Missouri Feed Regulations (2CSR 70-30.010 - 70-30.115); and Missouri Pet Food Regulations (2CSR 70-31.010 -70-31.90).

Requirements can be broken into 3 categories:

- · Missouri Commercial Feed License (renewed annually)
- Missouri Feed Tonnage Report (submitted quarterly)
- Missouri Pet Food Product Listing (renewed annually) (if applicable)

All companies or persons manufacturing, distributing, guaranteeing, or acting as an independent consultant must submit documentation and fees associated with the requirements above.

Other regulated areas include:

- Labeling
- Sampling

Pet food and specialty pet food must be appropriately labeled and are subject to random sampling and analysis by MDA.

CONSUMER RESOURCES

Annual Feed Summary Report

This annual publication includes information found while monitoring aflatoxins in corn (Corn Survey), a list of companies who earn the Excellence in Compliance award, the results of products sampled listed by company, and a list of firms that were in violation of the law and therefore received regulatory actions. You can view the most



Quick Links

- Feed Home
- Pet Food
- Guide to Making and Selling Pet Treats 🛂
- Deferment List
- Livestock
- Feed Lab
- Seed Home
- MOPlants
- Forms
- Laws / Regulations
- Fee Schedule
- Annual Summary Related Links
- FAQs
- File Complaint

Contact Information







For additional info on how to submit payments, see the Forms page.

Feed

	Period	Cost		Due Date	Late Penalty Fee	
Feed License	July 1 - June 30	\$35	Per License	Annually	June 30	\$25 if postmarked after July 31

	Period	Cost		Due Date	Late Penalty Fee	
Tonnage	1st Quarter January 1 - March 31	\$0.14 per Ton or \$5 Inspection Fee	(Quarterly)	April 30	20% of amount due or \$5 (whichever is greater if postmarked after)	May 15
	2nd Quarter April 1 - June 30			July 31		August 15

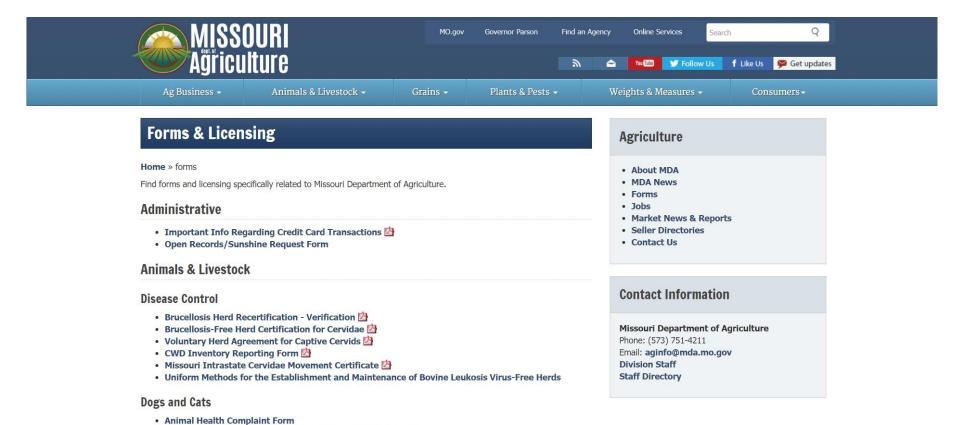


Quick Links

- Feed Home
- Pet Food
- Guide to Making and Selling Pet Treats 🙆
- Deferment List
- Livestock











· Animal Care License/Registration Application and Renewal

Plants & Pests

Feed and Seed

- Commercial Feed License Application
- Deferment List Application
- Missouri Feed Tonnage Report
- Product Listing of Pet Foods and Specialty Foods
- Seed Permit Application
- Submitting Seed Service Samples

Pesticide Applications and Forms

- Registration of Pesticides
- Applicator Dealer License Application
- Commercial Applicator Insurance Form
- Commercial Applicator Bond Form
- Non Resident Agent Form
- Pesticide License Change of Name/Address
- Pesticide Technician License Application
- Pesticide Technician Notice of Training
- Verification of Structural Pesticide Application Experience Form

Nursery & Greenhouse Management Applications and Forms

- Nursery Grower Application
- Nursery Dealer Application

Spotted Wing Drosophila Insecticide Cost-Share Program

Spotted Wing Drosophila Insecticide Cost-Share Application

Grains

Grain Regulatory

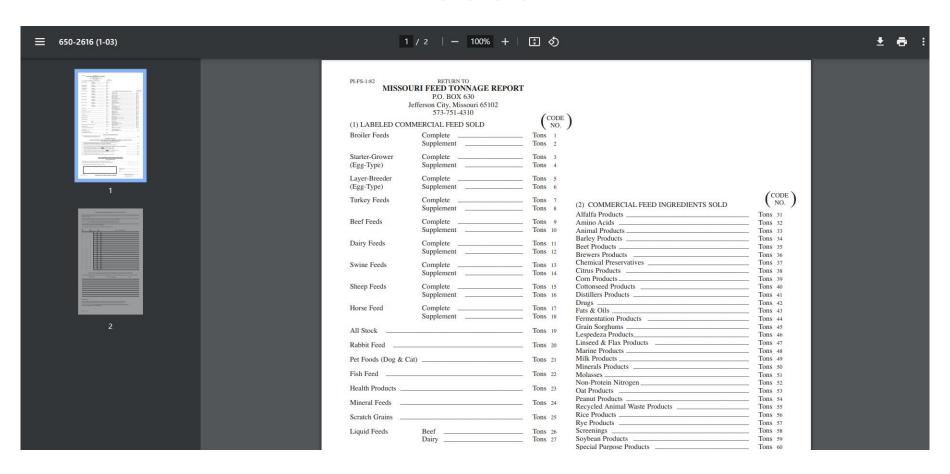




≡ 350-1186 (8-19) COMMERCIAL FEED LICENSE APPLICATION	1 / 1 - 100% + 🖸 🔇	± 6 :
To the state of th	STATE OF MISSOURI DEPARTMENT OF AGRICULTURE COMMERCIAL FEED LICENSE APPLICATION Save Print Reset LICENSE PERIOD: JULY 1 THROUGH JUNE 30. RENEWALS: \$35.00 IF PAID ON OR BEFORE JULY 31. \$35.00 FOR ONE YEAR PLUS PENALTY FEE OF \$25.00 IF PAID AFTER JULY 31. NEW APPLICATION: \$35.00 LICENSE FEE. A COMMERCIAL FEED LICENSE IS REQUIRED OF ANY PERSON OR FACILITY ENGAGED IN THE FOLLOWING ACTIVITIES. PLEASE CHECK ALL THAT APPLY. MANUFACTURING COMMERCIAL FEED WITHIN THE STATE (INCLUDES CUSTOM-MIX MANUFACTURERS). DISTRIBUTING A COMMERCIAL FEED WITHIN OR INTO THE STATE (BROKER, JOBBER).	
	NAME APPEARING ON LABEL AS GUARANTOR OF: PET FOOD/SPECIALTY PET FOOD OR TREATS COMMERCIAL LIVESTOCK FEED PERSON ACTING AS AN INDEPENDENT FEED CONSULTANT FOR FEE. NAME AS IT WILL APPEAR ON FEED LICENSE	
	NAME USA PLANTS ID# (IF AVAILABLE) STORE # (IF APPLICABLE)	
	PHYSICAL ADDRESS	
	MAILING ADDRESS (IF DIFFERENT FROM ABOVE)	
	CITY STATE ZIP	
	COUNTY TELEPHONE FAX	
	COMPANY SUBMITTING APPLICATION (IF DIFFERENT THAN PERMIT HOLDER)	
	NAME POINT OF CONTACT (PRINTED)	
	PHYSICAL ADDRESS	

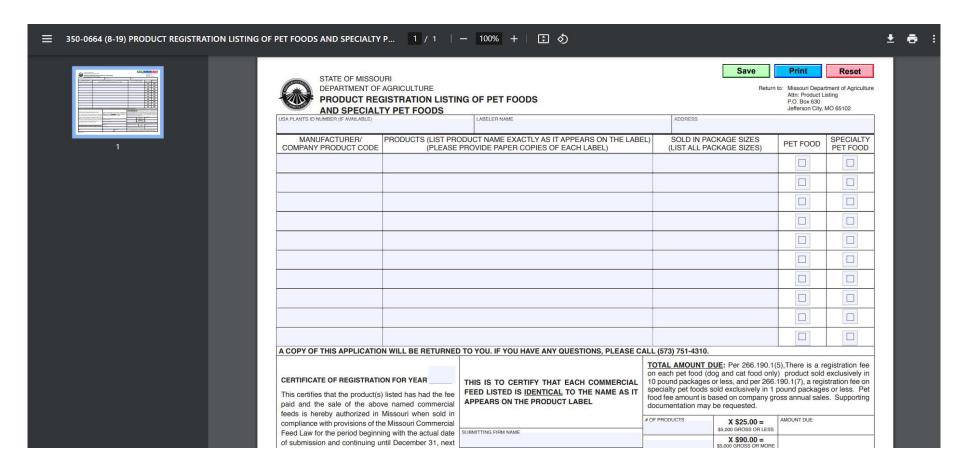






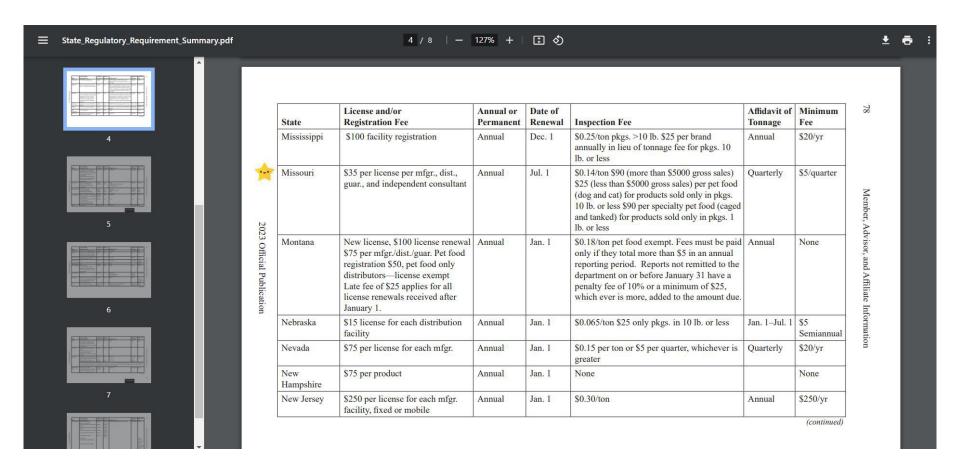






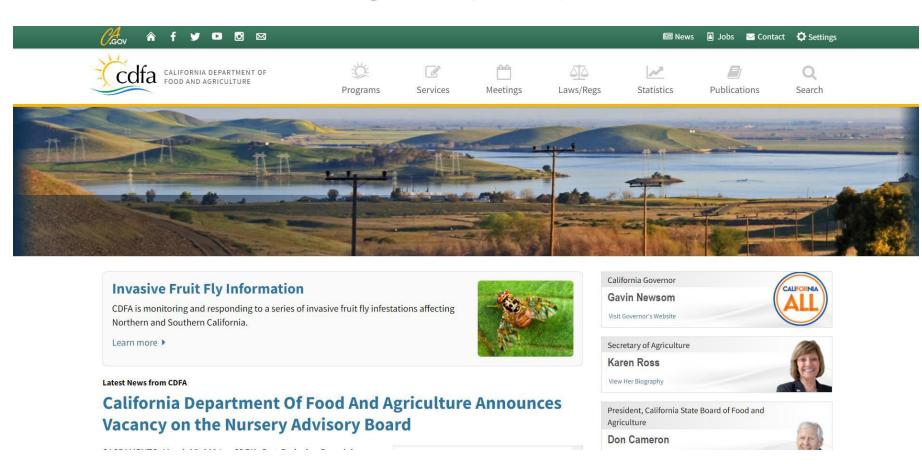




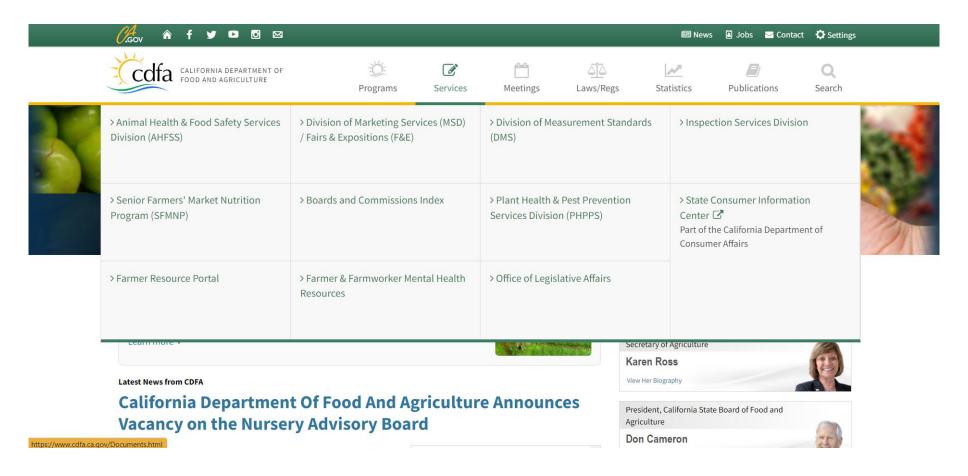




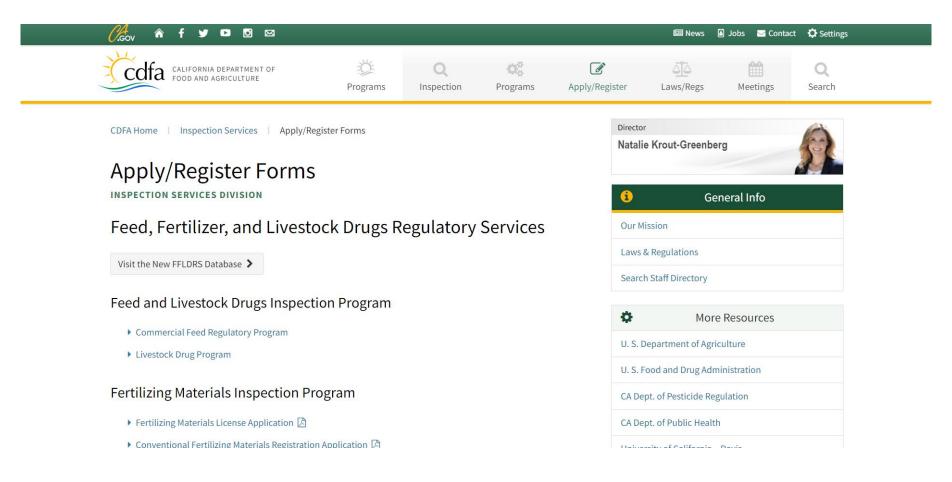






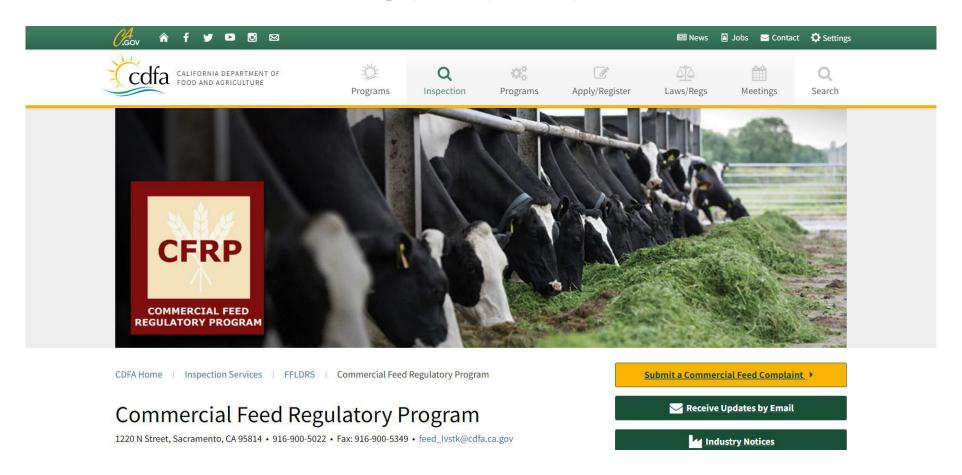




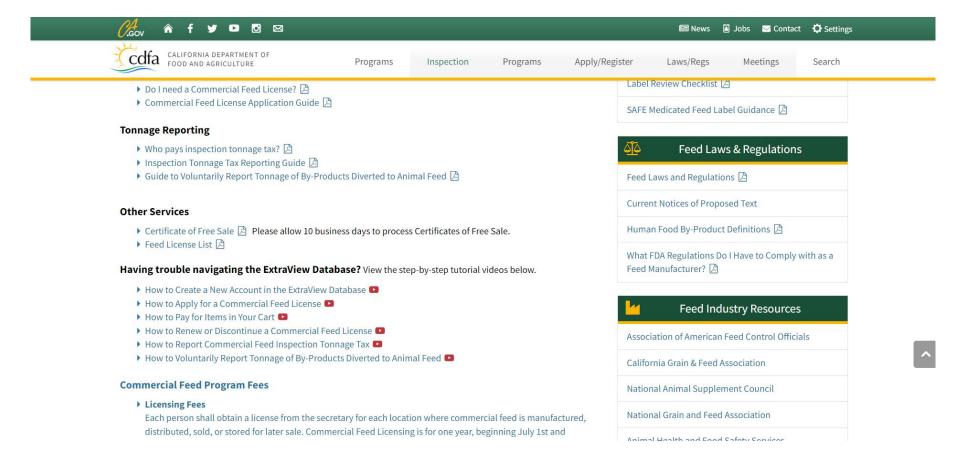






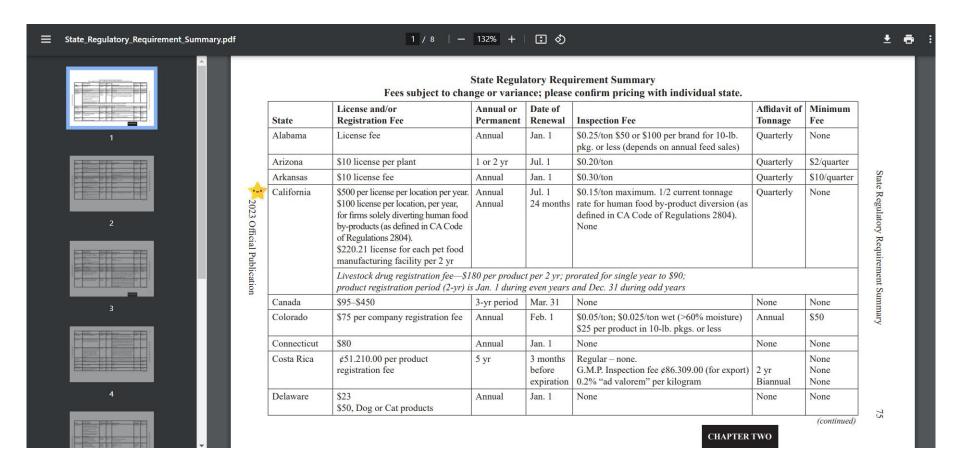


















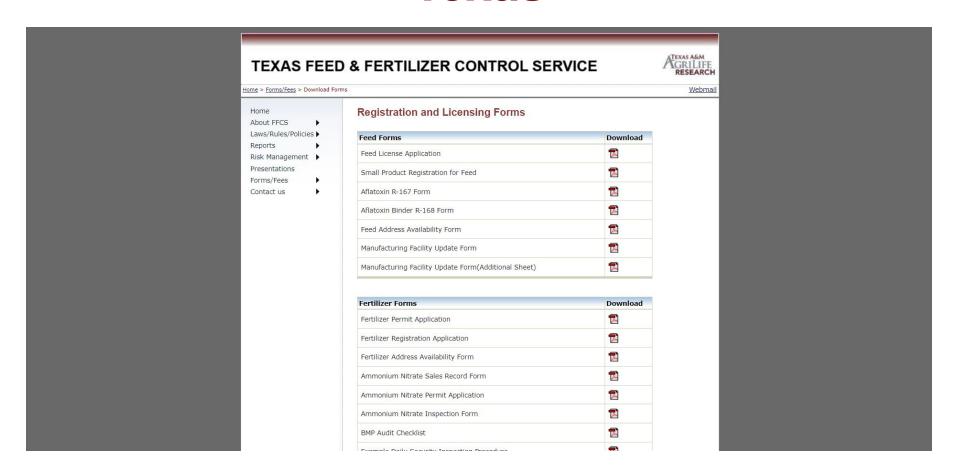






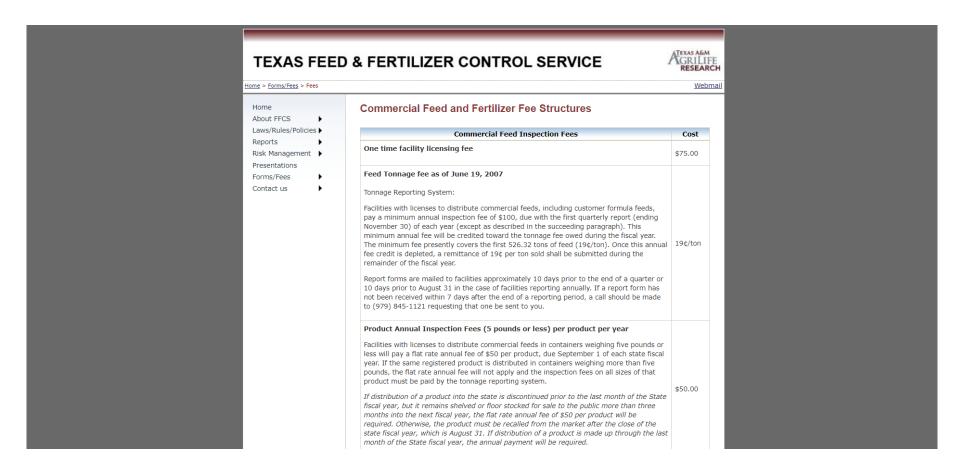






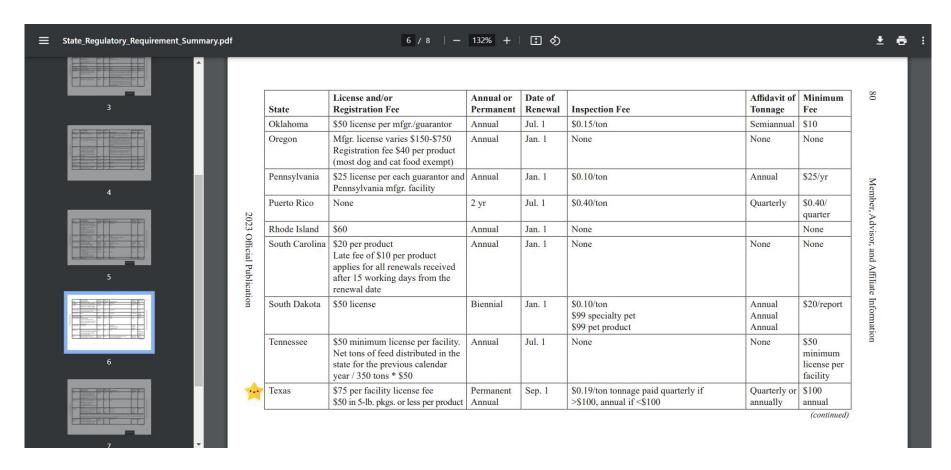
















Updates

How are updates conveyed?

Are there any potential updates with the change of AAFCO regulations, Pet Food Label Modernization (PFLM)?



Thank you!

For further questions, visit us at Booth #826



